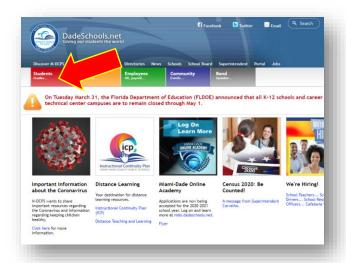
Navigating the Student Portal

Logging onto the Student Portal

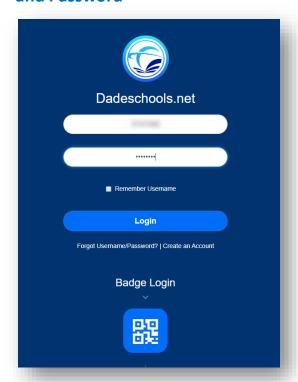
1. Go to <u>www.dadeschools.net</u> and Click on the Student Tab



2. Click the Login to Student Portal Button



3. Type in your Username (Student ID#) and Password



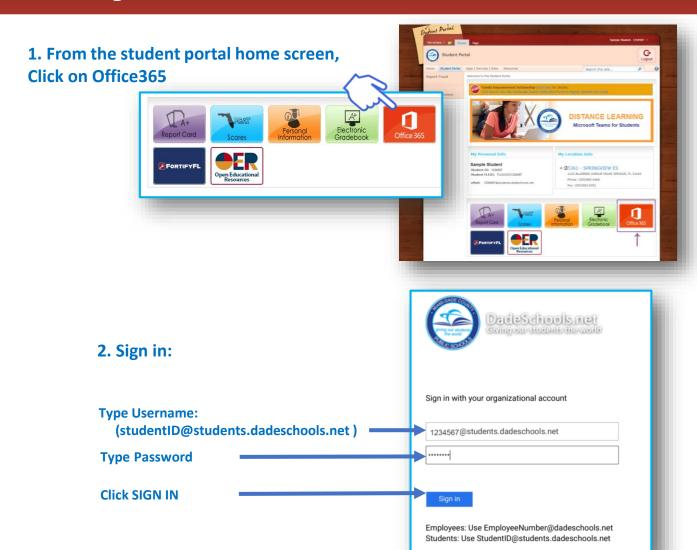








Accessing Student Email and Office365



3. The Office365 ribbon will then be displayed. Office365 apps can be accessed here



Click on Outlook Icon to access Email



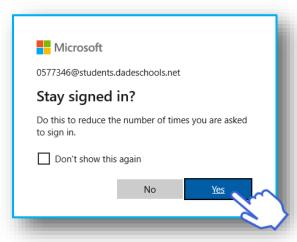






Accessing Student Email and Office365 (continued)

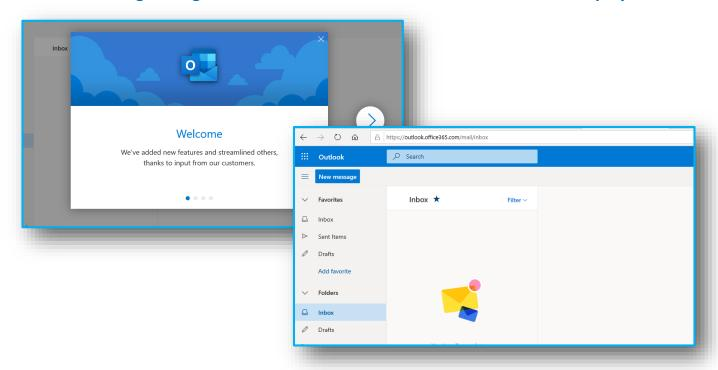
4. You will be prompted to stay signed in, click YES



5. Verify Language (English) and Time Zone (Eastern) then click SAVE



6. After clicking through the welcome screen the Outlook Inbox will be displayed









Navigating Student Portal Resources

